### AQUA PAY 7.0







Touch



Smart Coin Card with a value or a program



Banknotes



Coins and/or tokens



Certified payment system for selfservice banking transactions with bank card and Smartphone.

The control unit has been designed for simple and intuitive use. Wide liquid crystal display. Secure payment system for 24 hours use.

#### AQUA PAY 10.0





## It delivers



The operator can configure each passage to create personalized programs.

Possibility for the customer to add any optionals to the selected basic wash.

## STARGATE 57

#### Structure

- Hot dip galvanized and painted steel structure
- ABS plastic claddings (optional)
- · Direct gantry drive with frequency converter
- High resistance rivets "aeronautic" type
- Stainless steel bolts

#### Vertical brushes

- Hot dip galvanized steel single cross beam
- Electrical positioning drive
- Double cross over on front and back of the vehicle
- Double inclination and locking by cylinder
- Electronic power control

#### Horizontal brush

- Electrical uplift with frequency converter
- Electronic power control
- Galvanised steel sliding guides
- Fall prevention system and belts loosening detection

#### Drying

- · Contour following galvanized and coated steel conveyor, with inclined side vents for screens and sides drying
- Electrical uplift with frequency converter
- Galvanised steel sliding guides
- Side drying 2 electric blowers (optional)
- Fall prevention system (with spring-loaded hook) and belts loosening detection

#### Standard equipment

- Hydraulic system with dedicated solenoid valves and piping
- Shampoo dosing pump
- Wax dosing pump
- Single festoon supply system (wall hanging)
- Control panel in dedicated wall box
- Fully integrated preset self-service kit

# Advanced technology for a lasting success and reliability

#### **TECHNICAL FEATURES**

#### Dimension Stargate S7 (in millimetres)

Washing height	1.800**	2.100	2.300	2.500	2.800		
Machine height	*2.800 (2.680)	*3.100 (2.980)	*3.300 (3.180)	*3.500 (3.380)	*3.800 (3.680)		
Machine width	*3.715 (3.600)						
Washing width	2.520						
Machine depth	*2.400 (1.690)						
Machine weight	1.720	1.790	1.850	1.930	2.100		
Distance between rails	3.000 (2.800 upon demand)						
Rails length	10.000	10.000	10.000	10.000	12.000		
***							

<sup>\*</sup>Max dimensions with ABS claddings

#### Hall or washing bay dimensions for vehicles 5 meters long (in millimetres)

Height	*2.900 (2.800)		*3.400 (3.300)				
Width	**4.100 (4.600)						
Length	*9.900 • * **9.960 • (9.500) • **(9.000)						

<sup>\*</sup>Dimensions with ABS claddings

#### Technical data sheet

Drive speed	m/min	0-22		
Water pressure	Bar	3-5		
Air pressure	Bar	8		
Voltage	Hz	400 3/N/PE 50		
Total power	kW	10 (16)		
Control voltage	٧	24		
Drying power	kW	2x4 (2x3 roof + 2x4 lateral)		

#### High pressure pumps (optionals)

Water high pressure	Bar	80

Data are merely indicative and are not binding.

#### AQUARAMA Srl Località Piano, 38 - 12060 Novello (CN) - ITALIA Tel. +39 0173 776822 - Fax +39 0173 792501 - info@aquarama.it



# STARGATE 57









<sup>\*\*</sup> Not available with ABS Top Line equipment

<sup>()</sup> Dimensions with standard aluminium cladding

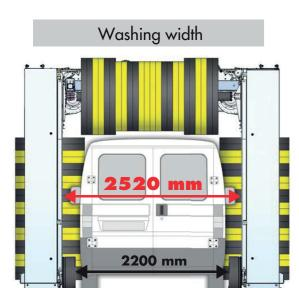
<sup>\*\*</sup>With optional safety anti-crush device.

<sup>()</sup> Dimensions with standard aluminium cladding



Image for illustrative purposes only. The gantry model shown is equipped with optional.

#### COLOURS AVAILABLE



### Available washing heights

			 _	 _	
2800 mm					
2500 mm			_	'   	
2300 mm			 1	I I	
2100 mm		- :	i	I I	
1800 mm	- :	į	i	I I	
	i	i	i	I	



11111

#### **Tubes StarGuide**

Stainless steel wheels guide tubes available in the following sizes:

The LEDs on the wheel guide tubes, coordinated with the traffic lights (green-forward, red-stop, yellow-back), facilitate handling during the vehicle positioning phase. Multicolor LEDs accompany the entire wash cycle.

#### **Version StarLight**

The bright white led bar lights up the darkness for an optimal view even during evening washes or in shaded areas.

The new restyling focuses on aesthetics without forgetting functionality.





#### **Waterfall Mousse**

The Waterfall Mousse foam Arc creates a new sensory experience for car washing.

The multicolor LED bar accompanies the entire prewash phase.




Contour following stainless steel horizontal blade, tilting in 3 positions. Two horizontal electric blowers 3 kW/each. Two lateral electric blowers 4 kW/each.

#### Security

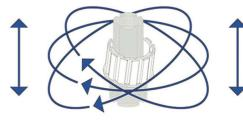
Lifting belt loosening alarm. Blade anti-fall locking system on drying.





- GREATER WASHING POWER - DELICACY AND EFFICIENCY ON **BODYWORK FOR GREAT RESULTS**
- WASH UNIFORMITY
- AESTHETICS/ATTRACTIVE MOVEMENT

Thanks to the oscillating movement, the exclusive WaveTech system simulates manual washing, guaranteeing optimal results. The bristles rub the bodywork accurately and uniformly avoiding washing GAP. This movement also generates a self-cleaning effect on the brush itself and faster drying.





#### Low maintenance thanks to self-lubricating materials







Measurement movements with two sensors for maximum precision and reliability.

#### A WIDE RANGE OF ACCESSORIES

#### High pressure system pre-wash



Fixed Side with **Turbo Nozzles** Fixed lateral jets for a

power ful pre-wash.



**Top Contour Following** with Turbo Nozzles

High pressure on threeposition tilting blade for more effective dirt removal Excluded on Stargate S111.



**Wheel Wash Twister** 

Tilting wheel washer with integrated high rotating pressure for accurate cleaning of wheels, wheel arches and the side of vehicle. The inversion of rotation and inclination of the brush allows an accurate cleaning of rims of various dimensions.

#### Wash Wheels High Pressure Nozzles



The presence of the nozzles at the level of the wheel washers ensures an accurate rims cleaning.



CABINET

FRAME

#### High pressure pumps system

Choices of 42, 84 or 126 liters high pressure pumps system, for a powerful pre-wash. Available in insulated outdoor cabinet or in frame for technical room.

#### **LED** traffic light integrated in the gantry leg



Wide traffic light with LEDs, sliding display. Perfect also in bright light conditions.





Textile HP pre-wash recommended